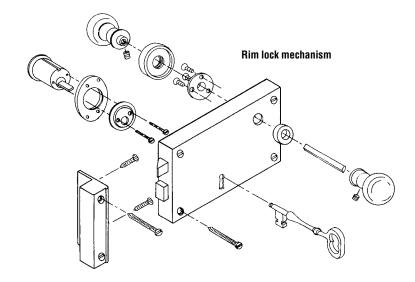
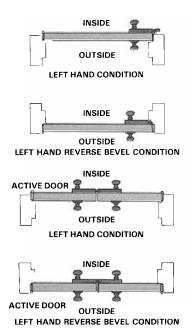
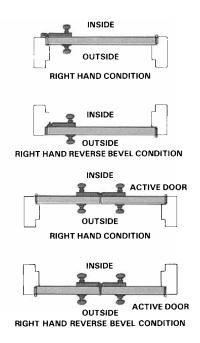
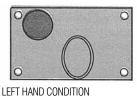
Pride in our American Heritage and renewed interest in its early history has greatly influenced U.S. architecture. With careful research and design, Baldwin has authentically reproduced a piece of that heritage — colonial rim locks.

- Constructed with solid forged brass parts for exceptional durability and smooth operation
- > Trim designs secured to a broached spindle with an epoxy (resin) coated set screw prohibits screw from loosening
- Interior rim locks use bit keys. Bit keys may be ordered fixed permanently into the lock by ordering as .RBIT or .LBIT configurations.









Handing of Rim Lock Plates



RIGHT HAND CONDITION (SINGLE DOOR)

NOTE: Hand of door is always determined from outside IMPORTANT: A dummy trim rim lock must be used on ALL pairs of reverse bevel doors